# **Student Self-Service Guide**

### For New and Returning Students

Columbus State Community College Non-Credit Registration Office 614-287-5858 Email: cewdreg@cscc.edu

A STOR

# Contents

For NEW students: Using Instant Enrollment to Register for Classes	3-9
For <b>RETURNING students</b> : Log into Self-Service to Register for Classes	
Viewing/Printing Your Schedule	
View/Download Grades	20-22
Setting Up a Payment Plan (Nationwide Employees Only)	23-25
Paying Your Tuition	26-27

Revised 08012022

#### **NEW STUDENTS**

Step 1: Open a web browser and navigate to https://selfservice.cscc.edu/Student/InstantEnrollment

**Step 2**: In the **Search for Sections** window, enter one of the following in the **Course Code Number** field: BESL (for Basic English), **WIIT** (for Information Technology Certificates), or **ATCP** for Accelerated Training Centers. Click **Search**.

Catalog Advance Meeting Start Date or After		Meeting End Date		
07/19/2022				
Course Code Number				
BESL				
Days Of Week				
Sunday	Monday	Tuesday	Wednesday	
Thursday	Friday	Saturday		
Time Of Day				
Select Time Of Day				*
Location				
Select Location				~

#### Step 3: Next, locate the class you want to take, click: Select

WIIT-7460-03OP (68) Eb Networking Intens			Select
Seats 🚺	Times	Locations	Instructors
25 / 25 / 0	T/Th 6:00 PM - 8:30 PM 8/30/2022 - 10/27/2022	Columbus Campus, Center for Workforce Devlp. 304 Lecture	Adams, J, Flom, E, Friend, M, Merante, L, Flom, D, Farkas, J

#### Step 4: In Section Details, click: Add Section to Schedule Builder

Section Details

WIIT-7460-03OP Eb Networking Intensive Cyber (68769) Autumn Non-Credit 2022	2			
Additional Information	Cost is \$1,780. P	ayment d	ue at time of registration.	
Instructors	Adams, J Flom, E Friend, M Merante, L Flom, D Farkas, J	( <u>eflor</u> ( <u>mfrie</u> ( <u>lmer</u> ( <u>dflor</u>	ms100@cscc.edu ) n1@cscc.edu , 614-287-2480) end1@cscc.edu ) ante@cscc.edu , 614-287-2432) n@cscc.edu ) as@cscc.edu , 614-287-5244)	
Meeting Information	T, Th 6:00 PM - 8 8/30/2022 - 10/2 Columbus Camp	27/2022	er for Workforce Devlp. 304 (Lecture)	
Dates	8/30/2022 - 10/2	27/2022		
Seats Available i	25 / 25 / 0			
Credits	0			
Grading	Graded, Audit			
Requisites	None			
Clo	ose		Add Section to Schedule Builder	

Personal Details		
Suffix		
Please Select	~	
First Name *	Middle Name	Last Name *
First Name	Middle Name	Last Name
Birth Date *	Gender	
MM/DD/YYYY	Please Select	~
SSN	Confirm SSN	
Country (Do not change) *		
USA	~	
Ethnicity & Race		
Ethnicity		
Please Select	~	
Race		

#### **NOTES:**

- 1. Enter birthdate in format Month/Day/Year. **Example**: March 15, 1997 would be, 03/15/1997
- 2. Keep **USA** in this field.

#### **Step 6:** Complete Current Address and Contact Details section.

	Address Line 2	City *	State/Province *
Address Line 1	Address Line 2	City	Please Select
Zip Code *	County		
Zip Code	Please Select	~	
Contact Details			
Phone Number *	Extension	Phone Type	
Phone Number	Extension	Please Select	~
Email Address			
] I certify that I am the person described	above, and that the information presented is correct to the be	est of my knowledge.	
Cancel Reset	Submit		

#### Step 7: Complete Additional Details (Optional) on the next page and click Submit.

Additional Details

Education Goal		
Please Select	·	
Class	Reason for Taking	How You Learned About this Class
WIIT-7000-01OP Data Analytics Reg Block 1 (68491)	Please Select 🗸	Please Select
Class	Reason for Taking	How You Learned About this Class
WIIT-7020-03OP Cybersecurity Reg Block 1 (70005)	Please Select 🗸	Please Select
Class	Reason for Taking	How You Learned About this Class
WIIT-7460-03OP Network Intensive Cyber (68769)	Please Select 🗸	Please Select
Cancel Reset Submit		

**Step 8**: If payment is due at the time of registration, select from the drop-down **Payment Methods** to choose the type of credit card you will use. Click the **Proceed to Payment** button.

\$100.00	If payment is not due at the
\$100.00	time of registration, click the <b>Register</b> button.
·	
-	\$100.00

#### Step 9: Select: Pay Now

Payment Information	
Item	Amount
BESL-0150-A02 Vocabulary (51613)	\$100.00
Total Cost	\$100.00

Payment Method: Visa

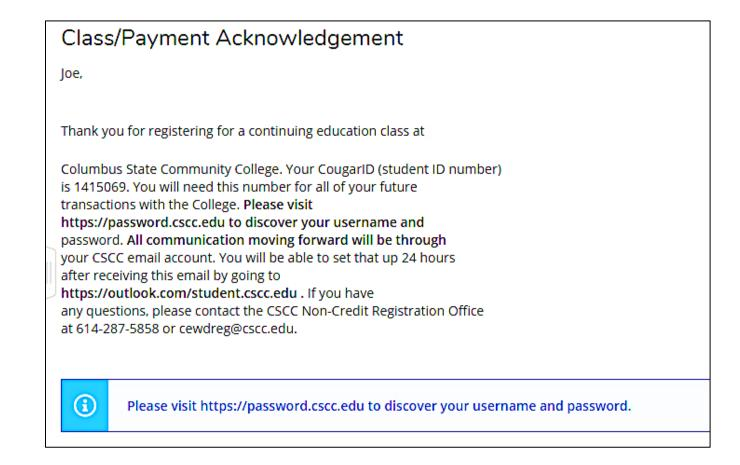
Pay Now

#### **Step 10**: On the payment screen, make sure that all information is complete and correct. Click the button: **Pay Now**.

Pay with credit or debit card	
Card Number	4000123456789123
Expiration Date	mm yy 12 / 20
CSC What is this ?	123 Billing Address
First name (optional)	First Name
Last name (optional)	Last Name
Billing address (optional)	Your address If your billing address is a PO Box, please enter the number first. Example: PO Box 123 would be entered as 123 PO Box.
City (optional)	Columubus
State (optional)	Ohio 🗸
ZIP (optional)	43215
Phone Number (optional)	
Email Address	your-email@email.com
	Pay Now

**Step 11:** Note the following information in your Class/Payment Acknowledgement:

- Your **Cougar ID Number** (student ID number) from the second paragraph.
- The website <u>https://password.cscc.edu</u> where you can discover and activate your username and password.



#### **REGISTRATION FOR RETURNING STUDENTS**

Step 1: Open a web browser and navigate to <u>https://selfservice.cscc.edu/student</u>.

Log in with your username and password (CSCC credentials).

For password assistance visit <u>https://password.cscc.edu</u>



#### COLUMBUS STATE

COMMUNITY COLLEGE

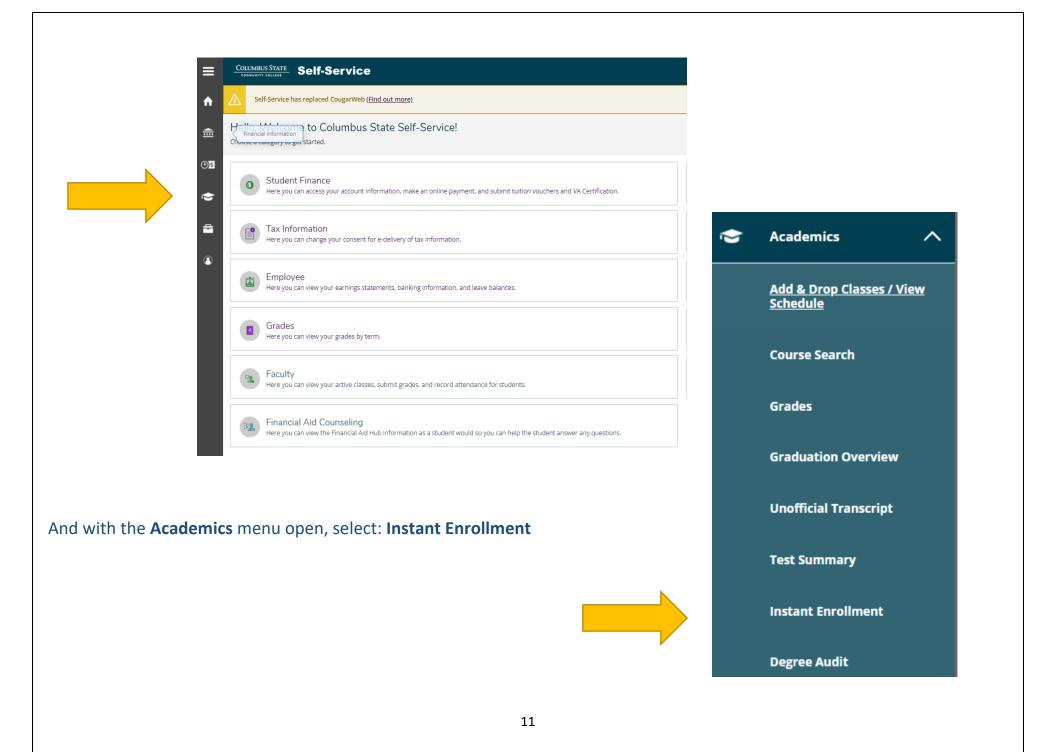
	Enter CSCC
Sign in	credentials
tstudent	

#### Sign in

If you do not know your username or password, please go to https://password.cscc.edu.

If you are experiencing difficulty logging in, contact the IT Support Center at (614) 287-5050.

Step 2: Click the Academics Button (Graduation Hat Icon on left side)



**Step 3:** In the **Search for Sections** window, enter one of the following in the **Course Code Number** field: **BESL** (for Basic English), **WIIT** (for Information Technology Certificates), or **ATCP** for Accelerated Training Centers. Click **Search**.

**NOTE**: Your course code may be different than the example here.

Catalog Adv	vanced Sea	rch	
Meeting Start Date	e or After	Meeting End Date	:
06/20/2022	Ö	MM/DD/YYYY	Ċ
Course Code Num	per		
WIIT			
Days Of Week			
Sunday	Monday	Tuesday	🗌 Wednesda
Thursday	Friday	Saturday	
Time Of Day			
Select Time Of D	ay		
Location			
Select Location			

Step 4: Next, locate the class you want to take, click: Select

eats 🚺	Times	Lo	ocations	Instructors
25 / 25 / 0	T/Th 6:00 PM - 8:30 PM 8/30/2022 - 10/27/2022	W	olumbus Campus, Center for /orkforce Devlp. 304 ecture	Adams, J, Flom, E, Friend, M, Me L, Flom, D, Farkas, J
		Section Details		
		WIIT-7460-03OP Eb Networking Intensive Cyber (68769) Autumn Non-Credit 20. Additional Information Instructors		ation.
		Networking Intensive Cyber (68769) Autumn Non-Credit 20: Additional Information	22 Cost is \$1,780. Payment due at time of registra Adams, J Flom, E Friend, M Merante, L Flom, D Farkas, J	
		Networking Intensive Cyber (68769) Autumn Non-Credit 20. Additional Information Instructors	22 Cost is \$1,780. Payment due at time of registra Adams, J Flom, E Friend, M Merante, L Flom, D Farkas, J T, Th 6:00 PM - 8:30 PM 8/30/2022 - 10/27/2022	
		Networking Intensive Cyber (68769) Autumn Non-Credit 20. Additional Information Instructors Meeting Information	22 Cost is \$1,780. Payment due at time of registra Adams, J Flom, E Friend, M Merante, L Flom, D Farkas, J T, Th 6:00 PM - 8:30 PM 8/30/2022 - 10/27/2022 Columbus Campus, Center for Workforce Dev	
		Networking Intensive Cyber (68769) Autumn Non-Credit 20. Additional Information Instructors Meeting Information Dates	22 Cost is \$1,780. Payment due at time of registra Adams, J Flom, E Friend, M Merante, L Flom, D Farkas, J T, Th 6:00 PM - 8:30 PM 8/30/2022 - 10/27/2022 Columbus Campus, Center for Workforce Dev 8/30/2022 - 10/27/2022	
		Networking Intensive Cyber (68769) Autumn Non-Credit 20. Additional Information Instructors Meeting Information Dates Seats Available (1)	22 Cost is \$1,780. Payment due at time of registra Adams, J Flom, E Friend, M Merante, L Flom, D Farkas, J T, Th 6:00 PM - 8:30 PM 8/30/2022 - 10/27/2022 Columbus Campus, Center for Workforce Dev 8/30/2022 - 10/27/2022 25 / 25 / 0	

#### Step 6: Complete Additional Details Information (Optional) and click Submit

#### Register and Pay for Continuing Education Classes

< Return to Instant Enrollment Course Catalog

#### Additional Details

Education Goal Please Select		
Class WIIT-7000-01 OP Data Analytics Reg Block 1 (68491)	Reason for Taking           Please Select <ul></ul>	How You Learned About this Class           Please Select <ul></ul>
Cancel Reset Submit		

**Step 7:** If payment is due at the time of registration, select the **Payment Method** from the drop down to choose which type of credit card you will use.

Then, select: Proceed to Payment.

Fotal     \$       Payment Details       Click Proceed to Payment to pay the section's cost       Payment Methods *       Visa       Cancel       Proceed to Payment	\$100.
Click Proceed to Payment to pay the section's cost Payment Methods * Visa	
Payment Methods * Visa	
Visa	
Cancel Proceed to Payment	
Cancel Proceed to Payment	
	yment

#### Step 8: Select: Pay Now

Payment Information	
Item Amount	
BESL-0150-A02 Vocabulary (51613) \$100.00	
Total Cost \$100.00	
Payment Method: Visa	
Pay Now	
15	

#### **Step 9**: On the payment screen, make sure that all information is complete and correct. Click the button: **Pay Now**.

> Pay with credit or debit card	
Card Number	4000123456789123
Expiration Date	12 / 20
CSC What is this ?	123 Billing Address
First name (optional)	First Name
Last name (optional)	Last Name
Billing address (optional)	Your address If your billing address is a PO Box, please enter the number first. Example: PO Box 123 would be entered as 123 PO Box.
City (optional)	Columubus
State (optional)	Ohio 🗸
ZIP (optional)	43215
Phone Number (optional)	
Email Address	your-email@email.com
	Pay Now

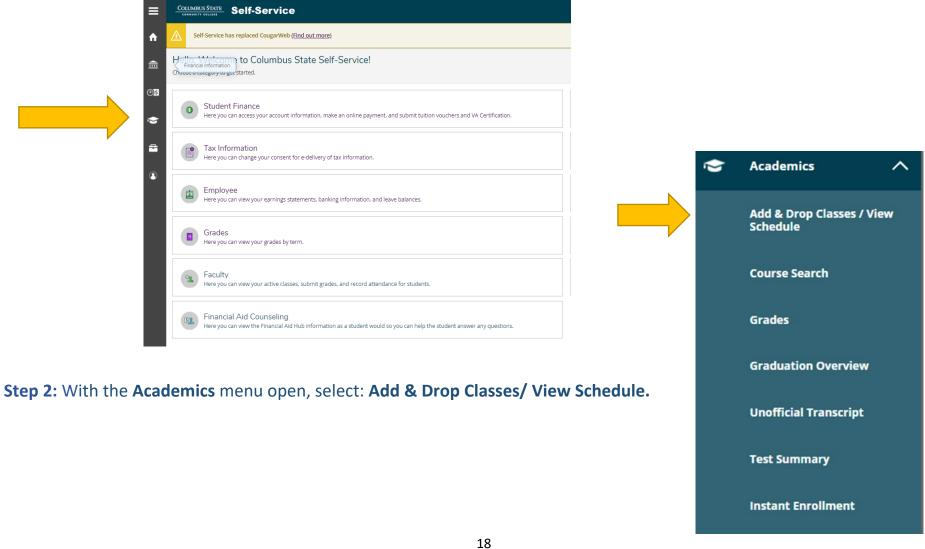
**Step 10**: Note the following information in your Class/Payment Acknowledgement:

- Your **Cougar ID Number** (student ID number) from the second paragraph.
- The website <u>https://password.cscc.edu</u> where you can discover and activate your username and password.

	Class/Payment Acknowledgement
	Joe,
	Thank you for registering for a continuing education class at
CougarID	Columbus State Community College. Your CougarID (student ID number) is 1415069. You will need this number for all of your future transactions with the College. <b>Please visit</b>
	https://password.cscc.edu to discover your username and password. All communication moving forward will be through your CSCC email account. You will be able to set that up 24 hours
	after receiving this email by going to https://outlook.com/student.cscc.edu . If you have any questions, please contact the CSCC Non-Credit Registration Office at C14, 287, 5858, or coundrag@cscs.edu
	at 614-287-5858 or cewdreg@cscc.edu.
Website	(i) Please visit https://password.cscc.edu to discover your username and password.

#### **Viewing/Printing Your Schedule**

Step 1: Once logged in to Self-Service, click on the Academics icon (graduation hat).



#### **NOTE:** On this screen, you will find the options to view **Meeting Information** and **Print** your schedule.

▼ Filter Sections	📛 Save to iCal		🔒 Print
WIIT-7430-03NI: Cybersecurity SSCP		A	Sun
✓ Registered		4am	
Credits: 0 Credits Grading: Graded Instructor: Flom, D		5am	
Instructor: Adams, J Instructor: Friend, M Instructor: Flom, E Instructor: Merante, L		6am 7am	
Instructor: Farkas, J Instructor: Reed, B 7/12/2022 to 9/27/2022		8am	
Meeting Information Time: T 5:00 PM - 7:30 PM		9am	
Dates: 7/14/2022 - 9/27/2022 Location: Columbus Campus TBD (Lecture)		10am	

#### Viewing/Downloading Grades from Self Service

Step 1: Open a web browser and navigate to <u>https://selfservice.cscc.edu/student</u>.
Log in with your username and password (CSCC credentials).

For password assistance visit <u>https://password.cscc.edu</u>





# Enter CSCC credentials



If you are experiencing difficulty logging in, contact the IT Support Center at (614) 287-5050.

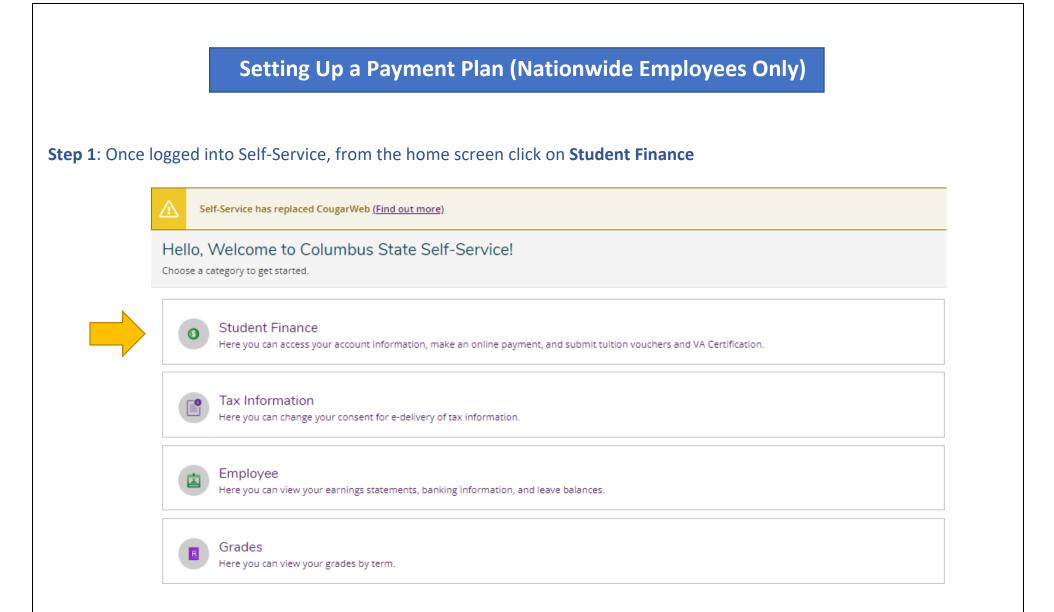
# Step 2: Click Grades from the main menu Hello, Welcome to Columbus State Self-Service! Crose a category to get started. Image: Click Grades from the main menu Image: Click Grades from the menu <tr

**Step 3:** Select the title of the term you want to review your grades.

	COLUMBUS STATE Self-Service
	Academics - Grades
Autumn	Grades
Term	
	Autumn Semester 2020 (8/31/2020-12/19/2020) Term GPA: 4.000
	Summer Semester 2020 (5/25/2020-8/8/2020) Term GPA: 3.000
	Spring Semester 2020 (1/13/2020-5/9/2020) Term GPA: 3.000
NOTE: This example contains a GPA for cr	edit-based courses. Non-Credt courses will not have a GPA.

#### **Step 4:** With the term/course on the screen, click **Print** icon in the upper right corner:

	Academics · Grades								
=	Grades							🖨 Print	
<b>^</b>									
Ē	Autumn Semester 2020 (8/31/2020- Term GPA: 4.000	12/19/2020)						^	
D)\$	Course Section	Title	Credits	Final Grade		Midterms			
•					1				
	REAL-1012-W02 10/25/2020 - 12/19/2020	Real Estate Law	3	Academics · Grades					
-	10/25/2020 - 12/19/2020			Grades					
3	Summer Semester 2020 (5/25/2020 Term GPA: 3.000	8/8/2020)		-					
	Course Section	Title	Credits	Autumn Semester 2020 (8/31/2 Term GPA: 4.000	2020-12/19/2020)				
				Course Section	Title		Credits	Final Grade	
				í					1
				REAL-1012-W02 10/25/2020 - 12/19/2020	Real Estate Law		3	A	
		/alass and aliak Driv		Summer Semester 2020 (E/2E)	2020.9/9/2020)	Print Grades			×
en,	, select a term,	/class and click <b>Prin</b>	it.	Summer Semester 2020 (5/25/ Term GPA: 3.000	2020 0(0)2020)	Select a term from the li	st below to print grades.		
				Course Section	Title	Autumn Semester 2020			_
				REAL-1014-W01	Real Estate Appraisal	Summer Semester 2020			_
•	Home			5/25/2020 - 8/8/2020	rieal Estate Appliaisai				
				Spring Semester 2020 (1/13/20 Term GPA: 3.000	020-5/9/2020)	Cance	N	Print	
~									
Ē	Financial Informati	on 🗸							
)\$	Employment	$\sim$							
)\$	Employment	~							
)\$									
)s >	Employment Academics								
)5									
	Academics Add & Drop Classes /	∧ View	You can also fi	nd Grades f	rom the <b>Hc</b>	ome menu	under <b>Ac</b>	ademics.	
)5	Academics Add & Drop Classes / Schedule	∧ View	You can also fi	ind Grades f	rom the <b>Hc</b>	ome menu	under <b>Ac</b>	ademics.	



Step 2: Cli	ck on <b>Make a Payment</b> . T	his will lead you to	the option to <b>(</b>	Create a Paymen	t Plan	
	Total Payment : \$1,275.00 Choose a Pay	ment Method 🗸		P	roceed to Payment Create Payment Pl	an
Collapse All						
Autumn Non-Credit 2	2022					\$1,275.00
Select	ltem	Payment Group	Date Due	A	mount Due	Amount to Pay
	Non-Credit Owe	WEB	7/12/2022 (0)	verdue) S	1,275.00	\$ 1,275.00
Step 3: Sel	lect the item option for th Create Payment Pla	-	d click <b>Continu</b>	e		
	Select an item for a Pay	<b>ment Plan</b> (you can only cl	hoose one)			
	ltem		Payment Group	Date Due	Amount Due	
	O Non-Credit Owe		WEB	7/12/2022 (Overdue)	\$1,275.00	
		Cancel		Cor	ntinue	

#### Step 4: Preview the Payment Plan and agree to the terms at the bottom of the page. Click Continue

Payment Plan Preview

< Back to Make A Payment

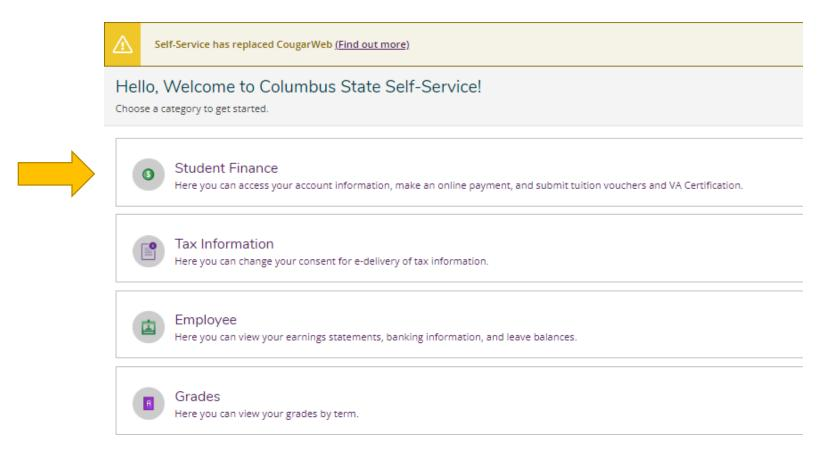
Please note: the payment plan outlined below will not be created until y	ou review the information, check the "I agree to the terms and conditions ou	itlined above."	checkbox, and click the "Continue" button.	
7/19/2022 at 3:19 PM Review these payment plan terms and check the box at the bottom to continue.				
Payment Plan Summary			Payment Plan Schedule	
Student			9/23/2022 \$1	1,275.00
Term	Autumn Non-Credit 2022			
Original Plan Amount	\$1,275.00			
Number of Payments	1			
Frequency	Monthly			
Total Plan Amount	2	\$1,275.00		
Payment Plan Terms and Conditions				
DEFERRED PAYMENT PLAN PROMISSORY NOTE				
THIS DEFERRED PAYMENT PLAN HAS BEEN ESTABLISHED FOR ALL CURRENT NON-CREDIT COURSE REGISTRATION RELATED CHARGES				
I promise to pay Columbus State Community College the full amount				
I agree to the terms and conditions outlined above.				
Continue				

**Note:** The Payment Plan Schedule Date may differ than the due date the Workforce Team has implemented. Always check your CSCC student email for upcoming tuition due dates. Students will receive an email the Wednesday before and the day of when a payment plan or tuition payment is due.

**Need assistance?** Contact the Non-Credit Registration Office at 614-287-5858, or cewdreg@cscc.edu. The office is open Mon-Thurs 8:00-5:00, and Fri 8:00-4:00.

#### **Paying Your Tuition**

#### Step 1: Once logged into Self-Service, from the home screen click on Student Finance



#### Step 2: Click on Make a Payment

x a summary of your account		
count Overview		
Amount Due 9/23/2022	\$1,275.00	
- Amount Overdue	\$0.00	
Total Amount Due	\$1,275.00	<u>Make a Payment</u>
Total Account Balance	\$1,275.00	Account Activity
Autumn Non-Credit 2022	\$1,275.00	
Autumn Semester 2020	\$0.00	
Summer Semester 2020	\$0.00	
Spring Semester 2020	\$0.00	
Autumn Semester 2017	\$0.00	
Additin Series (el 2017		
Summer Semester 2014	\$0.00	

Step 3: Choose your Payment method and Proceed to Payment. For additional help making a payment, see pages 15-17.